ELBD375I

Gravity Intake Combination Louver Damper Extruded Aluminum



APPLICATION

The ELBD375I is an 9" deep extruded aluminum, gravity intake combination louver. It includes a fixed front stationary blade and a rear adjustable blade that can be operated by air pressure. This is beneficial when the occupant requires a tight air shut off for protection of air intake and exhaust openings in building exterior walls. The louver is designed with a drainable gutter system channeling water from the blades to downspouts in the jambs, where water is exhausted out of the front of the louver.

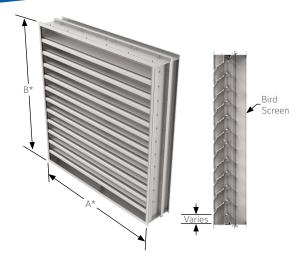
| STANDARD CONSTRUCTION | | | | | | |
|-----------------------------|---|--|--|--|--|--|
| Frame | 9" (224) deep, 6063T6 extruded aluminum with .081" (2.1) nominal wall thickness. Caulking surfaces provided. | | | | | |
| Blades | Louver blades: 6063T6 extruded aluminum, .081" (2.1) nomina wall thickness. Drainable blades are positioned at 37 1/2° angle. Blade spacing is approximately 4" (102) center to center. Backdraft damper blades: .025" (.64) formed aluminum. | | | | | |
| Screen | $5/8" \times .040" \ (16 \times 1)$ expanded, flattened aluminum bird screen in removable frame. Screen adds approximately $1/2" \ (13)$ to louver depth. | | | | | |
| Seals | Extruded vinyl blade edge seals on rear adjustable blades to provide quiet operation. | | | | | |
| Finish | Mill. | | | | | |
| Approximate Shipping Weight | 8 lbs. per sq. ft. (39 kg/m²). | | | | | |
| Minimum Size | 12"w x 12"h (305 x 305). | | | | | |
| Maximum Size | Maximum section size is 60"w x 120"h (1524 x 3048). Louvers larger than the maximum single section size will be shipped in multiple sections to be assembled in the field (field assembly not by Ruskin). Louver assemblies consisting of multiple sections in width and height will require additional structural support provided by other. | | | | | |

VARIATIONS

Variations to the basic design of this louver are available at additional cost. They include:

- ▶ Extended sill
- ▶ Front or rear security bars
- ▶ Filter racks
- ▶ Blade edge seals
- ▶ Installation angles
- Universal sleeve
- ▶ Blank off panels
- ▶ Frame caps
- ▶ Water stop extension
- A variety of bird and insect screens
- Selection of finishes: prime coat, baked enamel (modified fluoropolymer), epoxy, Pearledize 50 & 70, PVDF, clear and color anodize. (Some variation in anodize color consistency is possible.)

Consult Ruskin for other special requirements.





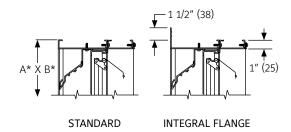




FEATURES

- ▶ Approximately 40% free area with backdraft damper blades full open, based on a 48" x 48" (1219 x 1219)
- All aluminum construction for low maintenance and high resistance to corrosion.
- Operable blades that begin to open at approximately .03" w.g. pressure and are fully open at approximately .10" w.g. pressure.

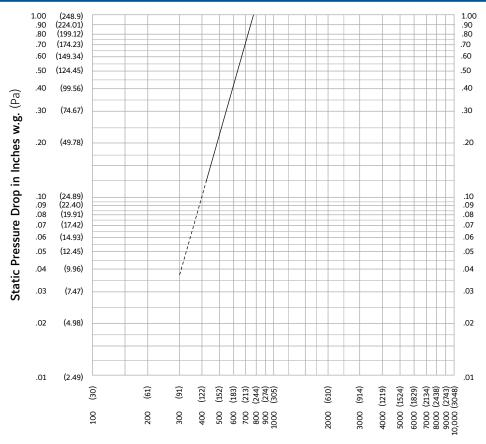
FRAME CONSTRUCTION



Free Area Guide shows free area in ft² and m² for various sizes of ELBD375I.

Width - Inches and Meters

| width – inches and wieters | | | | | | | | | |
|----------------------------|--|------------------|---|--|--|--|--|--|--|
| | 12 0.30 | 18 0.46 | 24 0.61 | 30 0.76 | 36 0.91 | 42 1.07 | 48 1.22 | | |
| 12 0.30 | 0.29 0.03 | 0.47 0.04 | 0.65 0.06 | 0.82 0.08 | 1.00 0.09 | 1.17 0.11 | 1.35 0.13 | | |
| 18 0.46 | 0.52 0.05 | 0.83 0.08 | 1.14 0.11 | 1.45 0.13 | 1.76 0.16 | 2.07 0.19 | 2.38 0.22 | | |
| 24 0.61 | 0.62 0.06 | 0.98 0.09 | 1.35 0.13 | 1.72 0.16 | 2.09 0.19 | 2.46 0.23 | 2.83 0.26 | | |
| 30 0.76 | 0.84 0.08 | 1.34 0.12 | 1.85 0.17 | 2.35 0.22 | 2.85 0.27 | 3.36 0.31 | 3.86 0.36 | | |
| 36 0.91 | 1.06 0.10 | 1.70 0.16 | 2.34 0.22 | 2.98 0.28 | 3.62 0.34 | 4.26 0.40 | 4.89 0.46 | | |
| 42 1.07 | 1.29 0.12 | 2.06 0.19 | 2.83 0.26 | 3.61 0.34 | 4.38 0.41 | 5.15 0.48 | 5.93 0.55 | | |
| 48 1.22 | 1.39 0.13 | 2.22 0.21 | 3.05 0.28 | 3.88 0.36 | 4.71 0.44 | 5.54 0.52 | 6.37 0.59 | | |
| 54 1.37 | 1.61 0.15 | 2.58 0.24 | 3.54 0.33 | 4.51 0.42 | 5.47 0.51 | 6.44 0.60 | 7.41 0.69 | | |
| 60 1.52 | 1.83 0.17 | 2.93 0.27 | 4.04 0.38 | 5.14 0.48 | 6.24 0.58 | 7.34 0.68 | 8.44 0.78 | | |
| 66 1.68 | 2.06 0.19 | 3.29 0.31 | 4.53 0.42 | 5.76 0.54 | 7.00 0.65 | 8.23 0.77 | 9.47 0.88 | | |
| 72 1.83 | 2.16 0.20 | 3.45 0.32 | 4.74 0.44 | 6.04 0.56 | 7.33 0.68 | 8.62 0.80 | 9.92 0.92 | | |
| 78 1.98 | 2.38 0.22 | 3.81 0.35 | 5.24 0.49 | 6.66 0.62 | 8.09 0.75 | 9.52 0.89 | 10.95 1.02 | | |
| 84 2.13 | 2.60 0.24 | 4.17 0.39 | 5.73 0.53 | 7.29 0.68 | 8.86 0.82 | 10.42 0.97 | 11.98 1.11 | | |
| 90 2.29 | 2.83 0.26 | 4.53 0.42 | 6.22 0.58 | 7.92 0.74 | 9.62 0.89 | 11.32 1.05 | 13.01 1.21 | | |
| 96 2.44 | 2.93 0.27 | 4.68 0.44 | 6.44 0.60 | 8.19 0.76 | 9.95 0.93 | 11.71 1.09 | 13.46 1.25 | | |
| | 0.30 18 0.46 24 0.61 30 0.76 36 0.91 42 1.07 48 1.22 54 1.37 60 1.52 66 1.68 72 1.83 78 1.98 84 2.13 90 2.29 96 | 0.30 12 | 12 18 0.30 0.46 12 0.29 0.47 0.30 0.03 0.04 18 0.52 0.83 0.46 0.05 0.08 24 0.62 0.98 0.61 0.06 0.09 30 0.84 1.34 0.76 0.08 0.12 36 1.06 1.70 0.91 0.10 0.16 42 1.29 2.06 1.07 0.12 0.19 48 1.39 2.22 1.22 0.13 0.21 54 1.61 2.58 1.37 0.15 0.24 60 1.83 2.93 1.52 0.17 0.27 66 2.06 3.29 1.68 0.19 0.31 72 2.16 3.45 1.83 0.20 0.32 78 2.38 3.81 1.98 0.22 0.35 84 2.60 | 12 18 24 0.30 0.46 0.61 12 0.29 0.47 0.65 0.30 0.03 0.04 0.06 18 0.52 0.83 1.14 0.46 0.05 0.08 0.11 24 0.62 0.98 1.35 0.61 0.06 0.09 0.13 30 0.84 1.34 1.85 0.76 0.08 0.12 0.17 36 1.06 1.70 2.34 0.91 0.10 0.16 0.22 42 1.29 2.06 2.83 1.07 0.12 0.19 0.26 48 1.39 2.22 3.05 1.22 0.13 0.21 0.28 54 1.61 2.58 3.54 1.37 0.15 0.24 0.33 66 2.06 3.29 4.53 1.68 0.19 0.31 | 12 18 24 30 0.30 0.46 0.61 0.76 12 0.29 0.47 0.65 0.82 0.30 0.03 0.04 0.06 0.08 18 0.52 0.83 1.14 1.45 0.46 0.05 0.08 0.11 0.13 24 0.62 0.98 1.35 1.72 0.61 0.06 0.09 0.13 0.16 30 0.84 1.34 1.85 2.35 0.76 0.08 0.12 0.17 0.22 36 1.06 1.70 2.34 2.98 0.91 0.10 0.16 0.22 0.28 42 1.29 2.06 2.83 3.61 1.07 0.12 0.19 0.26 0.34 48 1.39 2.22 3.05 3.88 1.22 0.13 0.21 0.28 0.36 54 1.61< | 12 18 24 30 36 0.30 0.46 0.61 0.76 0.91 12 0.29 0.47 0.65 0.82 1.00 0.30 0.03 0.04 0.06 0.08 0.09 18 0.52 0.83 1.14 1.45 1.76 0.46 0.05 0.08 0.11 0.13 0.16 24 0.62 0.98 1.35 1.72 2.09 0.61 0.06 0.09 0.13 0.16 0.19 30 0.84 1.34 1.85 2.35 2.85 0.76 0.08 0.12 0.17 0.22 0.27 36 1.06 1.70 2.34 2.98 3.62 0.91 0.10 0.16 0.22 0.28 0.34 1.07 0.12 0.19 0.26 0.34 0.41 48 1.39 2.22 3.05 3.88 4.71 </th <th>12 18 24 30 36 42 0.30 0.46 0.61 0.76 0.91 1.07 12 0.29 0.47 0.65 0.82 1.00 1.17 0.30 0.03 0.04 0.06 0.08 0.09 0.11 18 0.52 0.83 1.14 1.45 1.76 2.07 0.46 0.05 0.08 0.11 0.13 0.16 0.19 24 0.62 0.98 1.35 1.72 2.09 2.46 0.61 0.06 0.09 0.13 0.16 0.19 0.23 30 0.84 1.34 1.85 2.35 2.85 3.36 0.76 0.08 0.12 0.17 0.22 0.27 0.31 36 1.06 1.70 2.34 2.98 3.62 4.26 0.91 0.10 0.16 0.22 0.28 0.34 0.40 42</th> | 12 18 24 30 36 42 0.30 0.46 0.61 0.76 0.91 1.07 12 0.29 0.47 0.65 0.82 1.00 1.17 0.30 0.03 0.04 0.06 0.08 0.09 0.11 18 0.52 0.83 1.14 1.45 1.76 2.07 0.46 0.05 0.08 0.11 0.13 0.16 0.19 24 0.62 0.98 1.35 1.72 2.09 2.46 0.61 0.06 0.09 0.13 0.16 0.19 0.23 30 0.84 1.34 1.85 2.35 2.85 3.36 0.76 0.08 0.12 0.17 0.22 0.27 0.31 36 1.06 1.70 2.34 2.98 3.62 4.26 0.91 0.10 0.16 0.22 0.28 0.34 0.40 42 | | |



Air Velocity in feet (meters) per minute through Free Area Maximum recommended free area intake velocity through louver: 550 fpm (168 m/min).

SUGGESTED SPECIFICATION

Furnish and install louvers as hereinafter specified where shown on plans or as described in schedules. Louvers shall be automatic intake dual combination louver damper. Stationary blades with extruded vinyl seals and automatic backdraft blades shall be entirely contained within a 9" (229) frame. Louver components (heads, jambs, sills, blades & mullions) shall be factory assembled by the louver manufacturer. Louver sizes too large for shipping shall be built up by the contractor from factory assembled louver sections to provide overall sizes required. Louver shall limit single section blade span to 60" (1524) and shall be designed to withstand a wind load of 30 lbs. per sq. ft. (1.44kPa) Additional structural supports provided by others may be required.

Louvers shall be Ruskin Model ELBD375I construction as follows:

Frame: .081" (2.1) extruded aluminum.

Blades: Stationary blades: .081" (2.1) wall thickness. Gravity backdraft blades: .025" (.064) formed aluminum.

Screen: 5/8" x .040" (16 x 1) expanded, flattened aluminum bird screen in removable frame.

Finish: Select finish specification from Ruskin Finishes Brochure.

1 LINKS TO IMPORTANT DOCUMENTS

Document Title

Paint Finishes and Color Guide

Limited Warranty Document



3900 Doctor Greaves Road Grandview, MO 64030 Website: www.ruskin.com Phone: (816) 761-7476

Page 3